Shelter System Flow Data

Amanda Noble, PhD



Context

- Data is an attempt to show the flow in and out of system
- Youth represent 9%-10.3% of the population in the dataset

Limitations:

- The majority of 'outflow' from shelter is due to youth not being active in the shelter system in the last 3 months
- Cannot track individual youth through system or aggregate results (e.g. this % of youth returned from housing), or by demographic variables

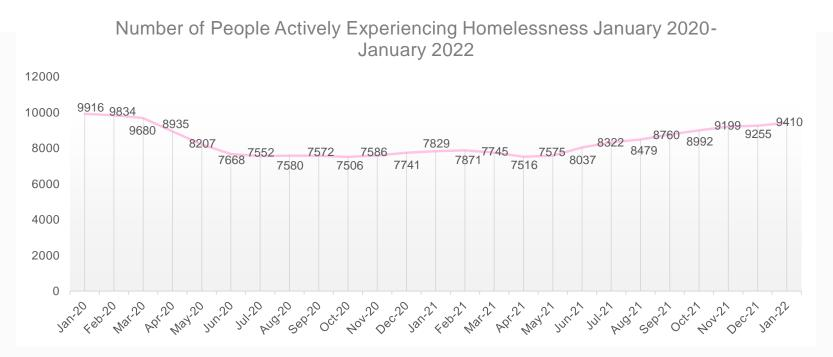
Active Youth





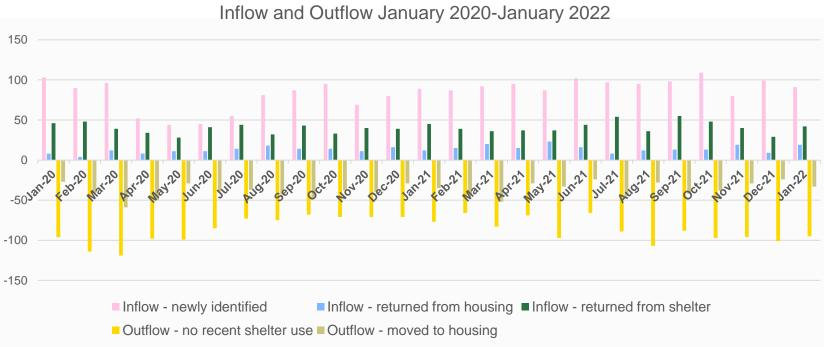


Active – All Population





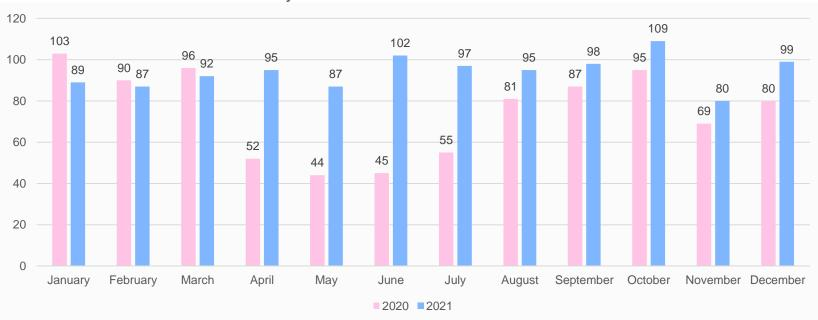
Inflow and Outflow





Newly Identified Youth

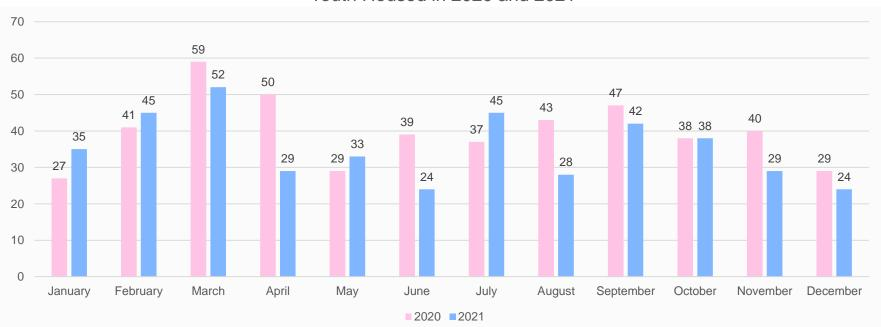
Newly Identified Youth in 2020 and 2021





Youth Housed

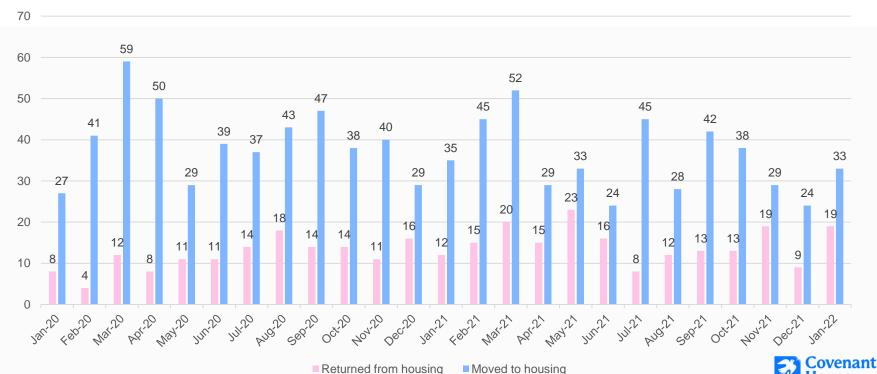
Youth Housed in 2020 and 2021





Returning from Housing Compared to Moved to Housing

Returned from Housing vs. Moved to Housing



Youth Net Change

Net Change Each Month (Inflow Minus Outflow)

