#### **Shelter System Flow Data Highlights**

Presentation to the TAEH Forum

July 12, 2023





## **Shelter System Flow Data - May**

# Shelter System Flow: Monthly Snapshot May, 2023

**Shelter System Flow: Monthly Snapshot** dashboard has 7 visualizations and 4 key performance indicators to comprehend monthly trends of shelter system flow across the city of Toronto.

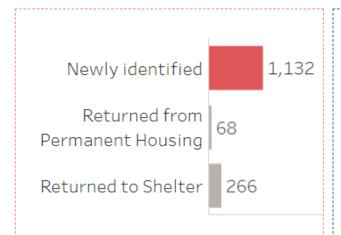
People actively homeless in the last three months\*: 10,453

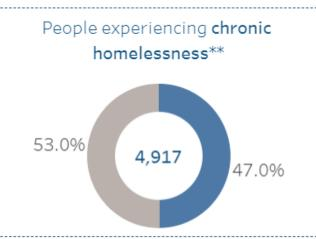
Shelter System Inflow in May, 2023:
1,466

Change (inflow-outflow) in May, 2023:

Shelter System Outflow in May, 2023:

1,477



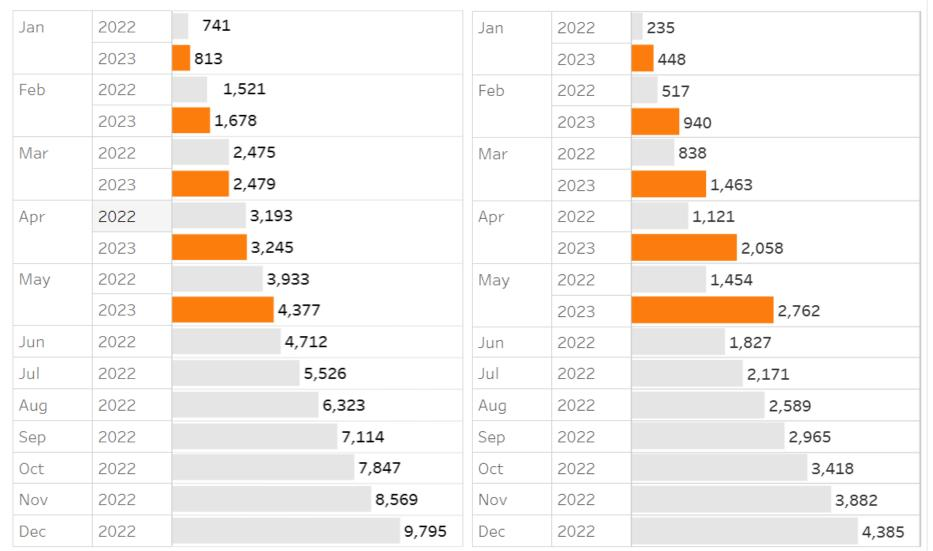




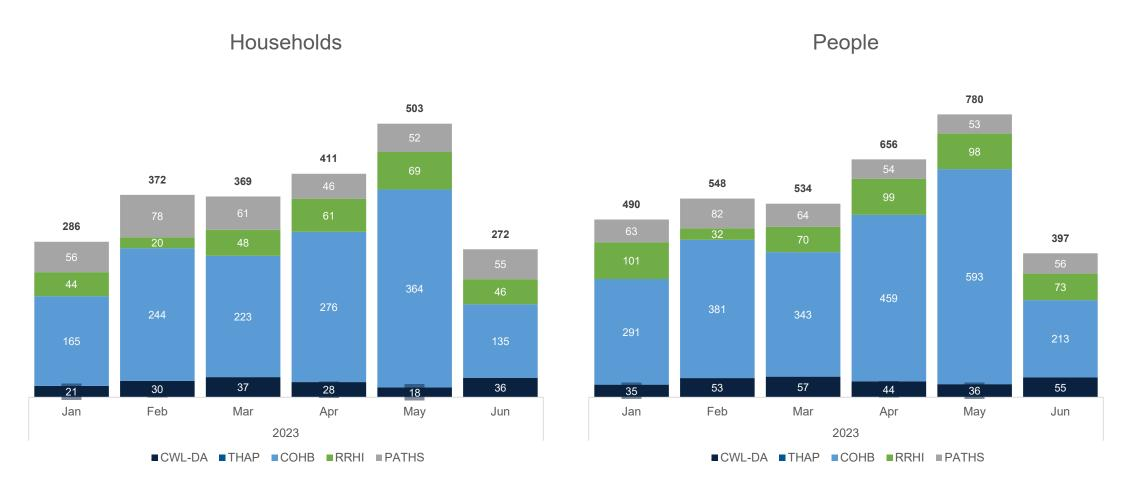
## **Shelter System Flow Data - May**

Cumulative YTD comparison: **Newly** identified

## Cumulative YTD comparison: **Moved to Permanent Housing**



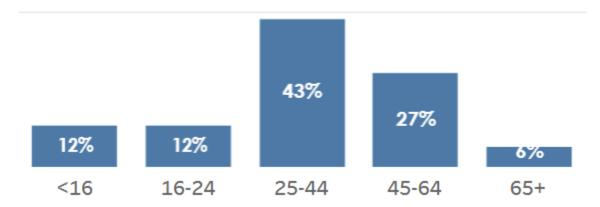
# Shelter & homelessness housing placement program outcomes



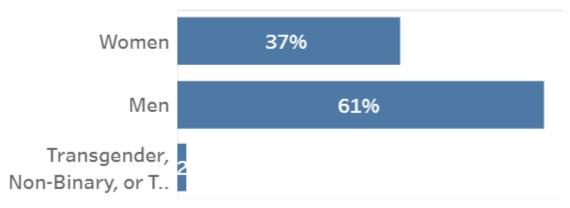


### **Shelter System Flow Data - May**

Age of people actively homeless in the last 3 months



## **Gender** of people actively homeless in the last 3 months





# Questions/Reflections

Coordinated Access, SSHA

trish.lenz@toronto.ca



