### **Shelter System Flow Data Highlights**

Presentation to the TAEH Forum

March 08, 2023





#### **Shelter System Flow Data - January**

# Shelter System Flow: Monthly Snapshot January, 2023

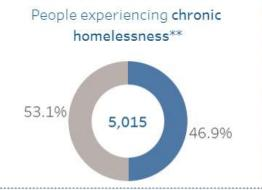
**Shelter System Flow: Monthly Snapshot** dashboard has 7 visualizations and 4 key performance indicators to comprehend monthly trends of shelter system flow across the city of Toronto.

People actively homeless in the last three months\*: 10,702

Shelter System Inflow in January, 2023: 1,329



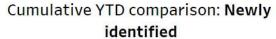
Change (inflow-outflow) in January, 2023: +335



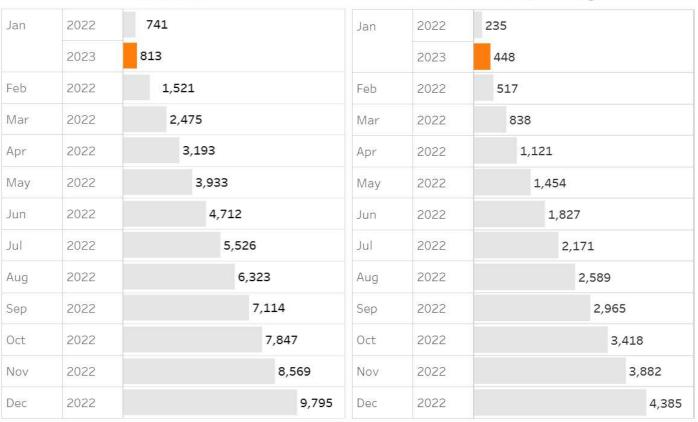
Shelter System Outflow in January, 2023:



## **Shelter System Flow Data - January**



# Cumulative YTD comparison: **Moved to Permanent Housing**



### **Shelter System Flow Data - January**

Age of people actively homeless in the last 3 months

**Gender** of people actively homeless in the last 3 months

